Heymann Homeworking Menu – Nursery - Week Beginning: 29.06.20 (Sheet 12)



In the table, there are lots of different activities to choose from. You must complete the green boxes each week.

At least one 4-star activity should be completed each week. You can choose to do whatever you like each week. However, you must try to earn 20 stars by the end of the week. When you have completed an activity and a parent has checked it, you can colour the number of stars you have achieved. Happy star collecting!

Remember to check out our videos on Microsoft Teams / our webpage and let us know what you have been up to 😬



Share books – follow the link to 'Harry and the dinosaurs' and watch the video of Mrs Stables reading 'Harry and the dinosaurs go to school' on the

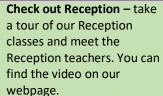


friend - Share the poster with an adult and have a chat about how

How to be a good

Miss Inglis' video. Spin the wheel - go on an initial sound hunt. What can you find? Send us some snaps or let us know.

Phonics Frenzy with Miss Inglis - watch





https://www.youtube .com/watch?v=uWoo nursery page. pkMgLaM

you can make new friends when you start school.

If you are in school this week we will do this task with you.

If you are not coming to Heymann in September ask an adult to help you look at the website of your new school.

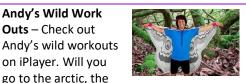




Name label - Now your name writing is getting so good can you make your own



name label like the ones in Harry and the dinosaurs go to school? Write your name and add a picture.



Thinking about school-



Dinosaur Rap – Check out this dinosaur rap from barefoot books. Can you think of some actions and move

along to the beat? https://www.youtub





e.com/watch?v=yhQ **kUowpNNo**

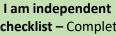


Strengthen your fingers by creating a 'peg-a-saurus'. Draw a dinosaur shape onto

cereal box card. Carefully cut it out, making sure a grown up helps. Use clothes pegs to make the

Remember to use your 'snappy' fingers to open and close the pegs.

dinosaurs back plates (spikes).



checklist – Complete the check list at home with an adult. What are you already good at? What do you still need to work on before September?

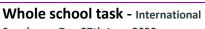
rainforest or under the sea?

You don't need to print the sheet, talking about the skills that are important for Reception is just as good.



Play an estimating game-Put some small items into a pot. You could use pennies, Lego or small toys. With a

grown up, take it in turns to get a handful of objects and compare them. Who has more? Who has fewer? How many do you think you have? Count the objects and see if you were right!



Sunglasses Day 27th June 2020 Use the template or create your own sunglasses. There is a PowerPoint that explains the importance of sun safety and



wearing sunglasses to protect your eyes.



