

### SUSPENSE WRITING 2

Spine Poetry




### WHAT CAN YOU SEE ?





## WHAT DID WE SEE YESTERDAY



# SPINE POETRY : USES THE VOCABULARY YOU HAVE ALREADY FOUND TO CREATE A VIVID IMAGE ....


- Use what you already have don't recreate anything
- Your poem should only be 3 lines
- Let's work together to make one

. . . . .

- Choose 3 of your objects i.e:
- The bookcase , the painting and the window

### **SPINE POEM**

- Ancient , tired books lean against each other for strength
- Piercing ancestral eyes observe the sadness surrounding him
- The weak sun peaks through the ivy ridden window.



### YOUR TASK ....

- To write 5 spine poems using the words / phrases you captured yesterday
- Steal the words from your previous work , you don't need to add more (you can enhance if you want to)
- You can either write these in your book or on a piece of paper.
- Be prepared to share these in tomorrows lesson so make them exciting , detailed and most importantly suspenseful.

