W/C 8.2.21

Phonics Session 2

We are now revising our final split digraph – '**u-e**' as in 'flute'

Remember, the 5 vowels are: **a**, **e**, **i**, **o** and **u**

- There are short vowel sounds e.g in the words:
 tub
 hug
 but
- There are also long vowel sounds (the long vowel sounds are also the names of the letters). This is when we use the split vowel digraph and add the 'e' at the end of the word.

huge tube mute

Today we are going to look at the split vowel digraphs '**u-e**' and revise the other split vowel digraphs. <u>Your Tasks:</u>


- 1. Watch Mr Thorne teach 'u-e' sound here: https://www.youtube.com/watch?v=CQXnqp8g9WM
- 2. Read through the **split vowel digraph** words for **'u-e'** on this PowerPoint.

2. Read through the **sentences for 'u-e'** and write the words you can spot with the split vowel digraph **'u-e'** into your home learning book.


3. Practice spelling split digraph words of the pictures on this PowerPoint.


4. (Optional) phonics songs before completing worksheets on the webpage!


Words with long u sounds



Blending










perfume

attitude



Now read these silly sentences for 'u-e' before having a go at the 'session 2 worksheets' on the webpage!

June asked to be excused so that she could play her flute.

A cute dog named Duke refused to follow the rules.

The flume was the shape of a tube at the theme park.

Now practice your spelling. Write the word to match the picture in your home learning book.













tube

cube

slide

cake



lake

theme (park)

Finally, listen to **the split digraph songs** below before having a go at the **session 2 activities** on the webpage!

https://www.youtube.com/watch?v=2aWWww -QgzY

<u>https://www.youtube.com/watch?v=L7faYbILI1</u> <u>s</u>

<u>https://www.youtube.com/watch?v= IIBA-</u> <u>b5tzk</u>